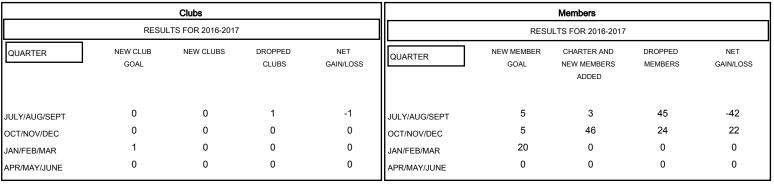


MONTHLY MEMBERSHIP PROGRESS REPORT

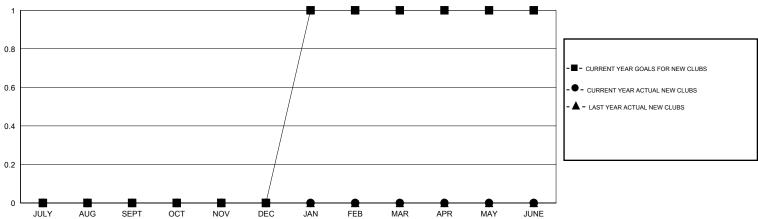
District A 2

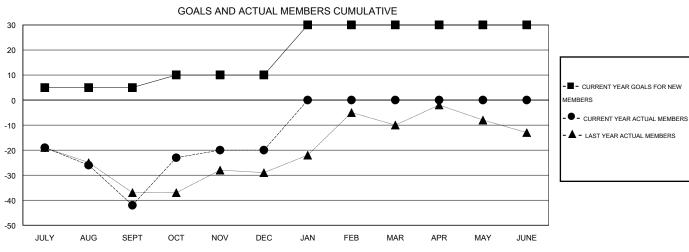
Results as of: 12/31/2016

CHRIS LEWIS LOCATION ONTARIO $\mathsf{GMT}\;\mathsf{CA}\;2$



GOALS AND ACTUAL NEW CLUBS CUMULATIVE





WAT JONE		
GENDER DISTRIBUT	TION	
MALE	1,108 (88.78%)	
FEMALE	140 (11.22%)	
FAMILY UNIT MEMBERS		114
HEAD OF HOUSEHOLD		56
NON-HEAD OF HOUSEHOLD		58

DROPPED CLUBS: 1	
DROPPED MEMBERS	
DECEASED	15
CLUB CANCELLED	10
OTHER	44
TOTAL	69

MBR0181

CLICK HERE FOR HEALTH ASSESSMENT DATA	

NEW MEMBERS

22 CLUBS OF 42 ADDED 1 OR MORE